

How to make a fundraising page for the Clipper Race 2015-16 and join Team Jim.

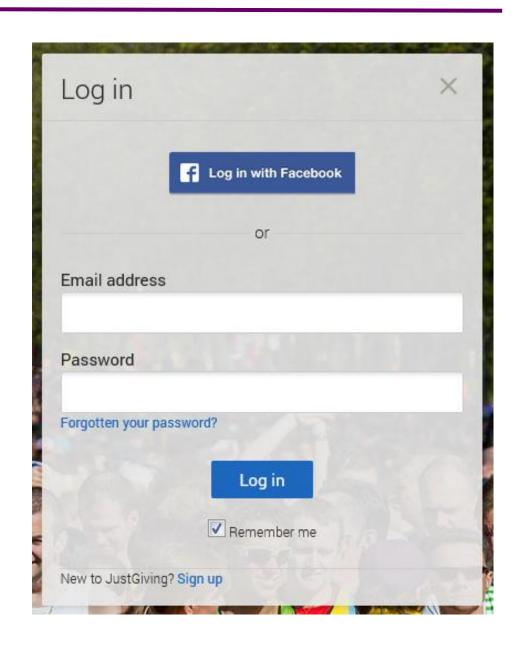


Select this link: Team Jim 2015 Sign Up



Login to your JustGiving account or create a new account

- Enter your email address.
- Type in your password
- Click on Make your page.

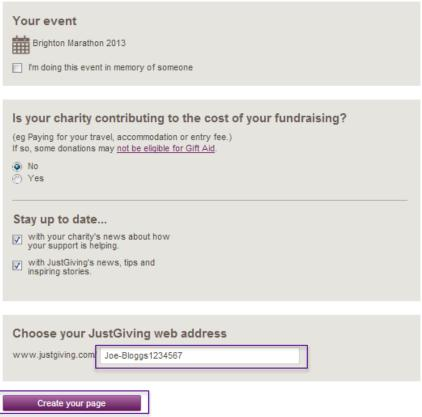




Finalise your fundraising page

- Your charity and event have been chosen for you.
- Choose a JustGiving web address for your appeal page. It can't include spaces - only letters, numbers and hyphens. We recommend choosing something short and relevant to the appeal.
- Click on Create your page.

JustGiving You're creating a fundraising page for Brighton Marathon 2013 You're raising money for The Demo Charity Let's finalise your selection Just fill in a few details below and you'll be able to start fundraising straight away.





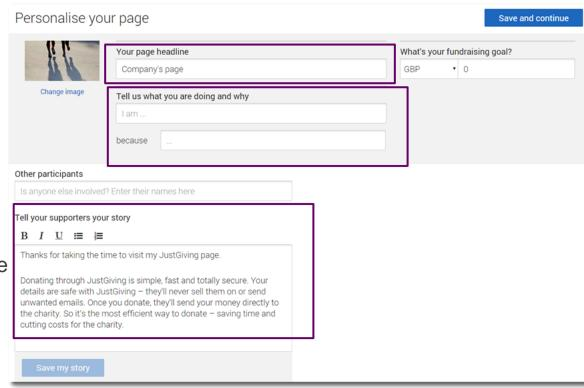


Personalise your fundraising page

Your fundraising page is now live, linked to your company profile, and ready to take donations.

You can change the title of the page to the specific appeal through clicking on the 'edit' button in the Page basics section.

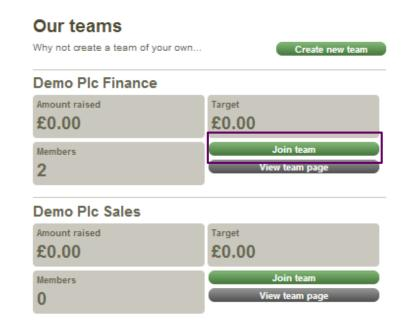
You can also add photos, a video, and a story to tell people about your fundraising activity.





Join your team

- Go to your team page Team Jim 2015
- · Select join team.
- Your page will appear under Your fundraising pages. To add your fundraising page to your team page, select Add page.



Your fundraising pages:





Promote your fundraising page

Now all you need to do is spread the word and let people know how they can donate to your fundraising page.

- Email your colleagues with the link to your fundraising page.
- Add a button to your email signature.
- Publish your appeal on Facebook.
- Spread the word on Twitter.
- Get a JustTextGiving code for your appeal and ask for text donations



Need any help?

Email us at companysupport@justgiving.com

Or visit justgiving.com/companies

